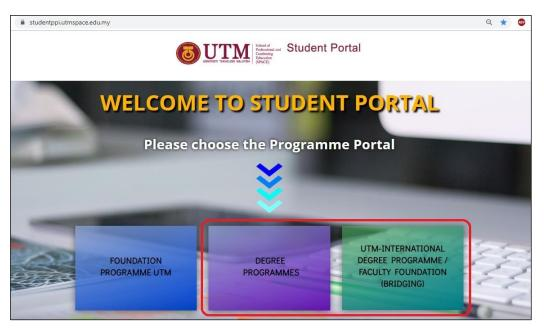
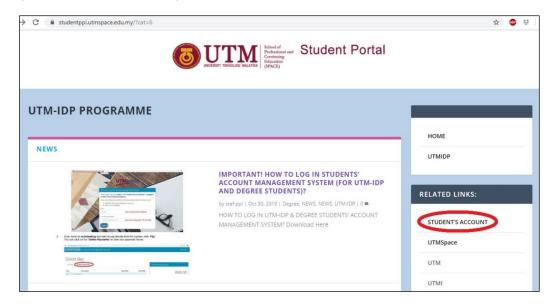


## HOW TO LOG IN TO STUDENT'S ACCOUNT MANAGEMENT SYSTEM? (FOR UTM-IDP AND DEGREE STUDENTS)

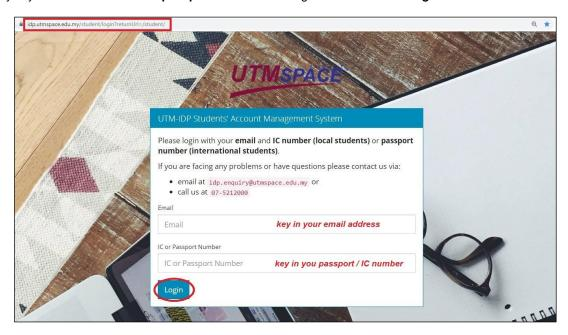
1. Visit the Student Portal at <a href="https://studentppi.utmspace.edu.my/">https://studentppi.utmspace.edu.my/</a> and choose your programme to proceed.



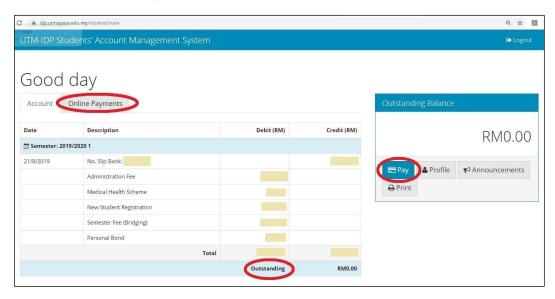
2. Then, go to **Related Links** on the right side and click 'Student's Account'.



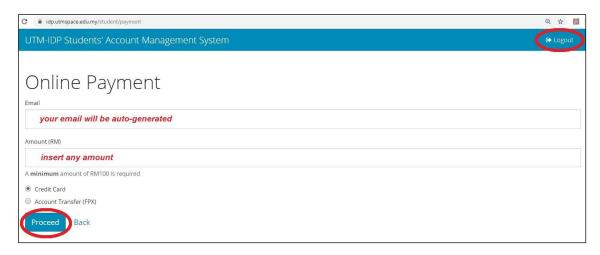
3. Or you can directly go to this link <a href="https://idp.utmspace.edu.my/student/login?returnUrl=/student/">https://idp.utmspace.edu.my/student/login?returnUrl=/student/</a> Key in your email address and passport/IC number to log in. Then click the 'Login' button.



4. If you have an **outstanding** and want to pay directly from the system, click '*Pay*'. You can click on the '*Online Payments*' to view your payment history.



5. After you click 'Pay', you can insert any amount that you want to pay. Then, click the 'Proceed' button.



4. You may follow all the on-screen instructions. Then click 'Logout' when you are done with your session.

<sup>\*\*</sup> If you face any problems or have questions, please contact us via email at <a href="mailto:utmidp@utmspace.edu.my">utmidp@utmspace.edu.my</a> or call us at 07-531 8061 / 8069.